
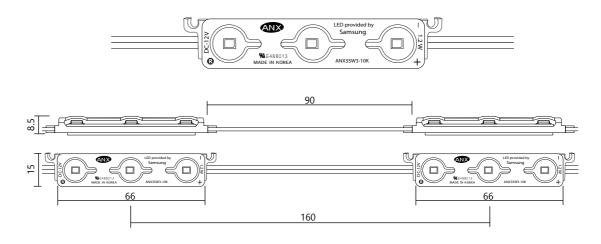
#### Characteristic



#### · Recommended for cabinet. 8" to 12" from LED to face

- · Most Preferred Best Seller LED Module Solution (CE, UL Certified)
- · Specialized lens covered design for perfect humid & waterproof (IP68)
- · High luminosity & compact design
- · Guaranteed life time up to 50,000 hours
- \*24 hour constant load may result less operating hours with lower lighting output. Estimated lifetime is based on normal usage
- · SMD LED mounted (Made in Korea)
- · Slight current drop through wire to wire connection(vs soldering)
- · 140° viewing angle creates more uniform backlighting effects and better silhouettes
- · Quality and reliability assured

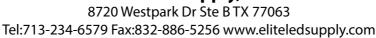
# **Physical**



### **Optical** Characteristic

Color	Luminous Flux(lm)	CCT (Kelvin) & Dominant Wave Length	Viewing Angle	
	Typical	Typical	201/2	
Cool White	120	6,500K	140	

#### **Elite LED Supply, Inc**





**Electrical Characteristics** 

Current dissipation: 100mA Power consumption: 1.20W Operating power: 12V

Quantity for maximum connection in serial: 50 modules

Electronic dimmable controller supported

**Thermal** 

Operating temperature: -25~60°C Storage temperature: -40~80°C

Waterproof **Rating** 

IP68: Complete protection against dust ingress and water

Construction

LED type: SMD2835

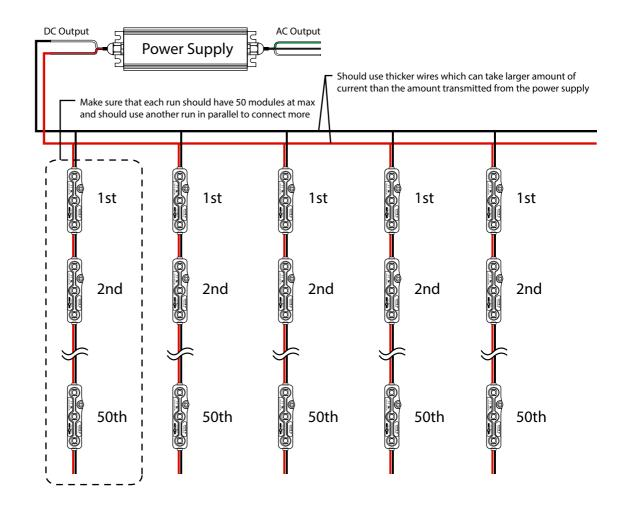
Case materials: ABS, UL-94

Cable: UL 18AWG

**Approval** 

UL Certified E488013

### **Wiring Guide**



## **Wiring Guide**

		Power Supply						
		30watt	60watt	100watt	120watt	150watt	200watt	
ANS3FA12	Qty(pcs)	20	40	67	80	100	134	
1.20Watt	Length(ft)	10	20	33.5	40	50	67	

Specifications subject to change without notice

## Elite LED Supply, Inc

8720 Westpark Dr Ste BTX 77063 Tel:713-234-6579 Fax:832-886-5256 www.eliteledsupply.com

